

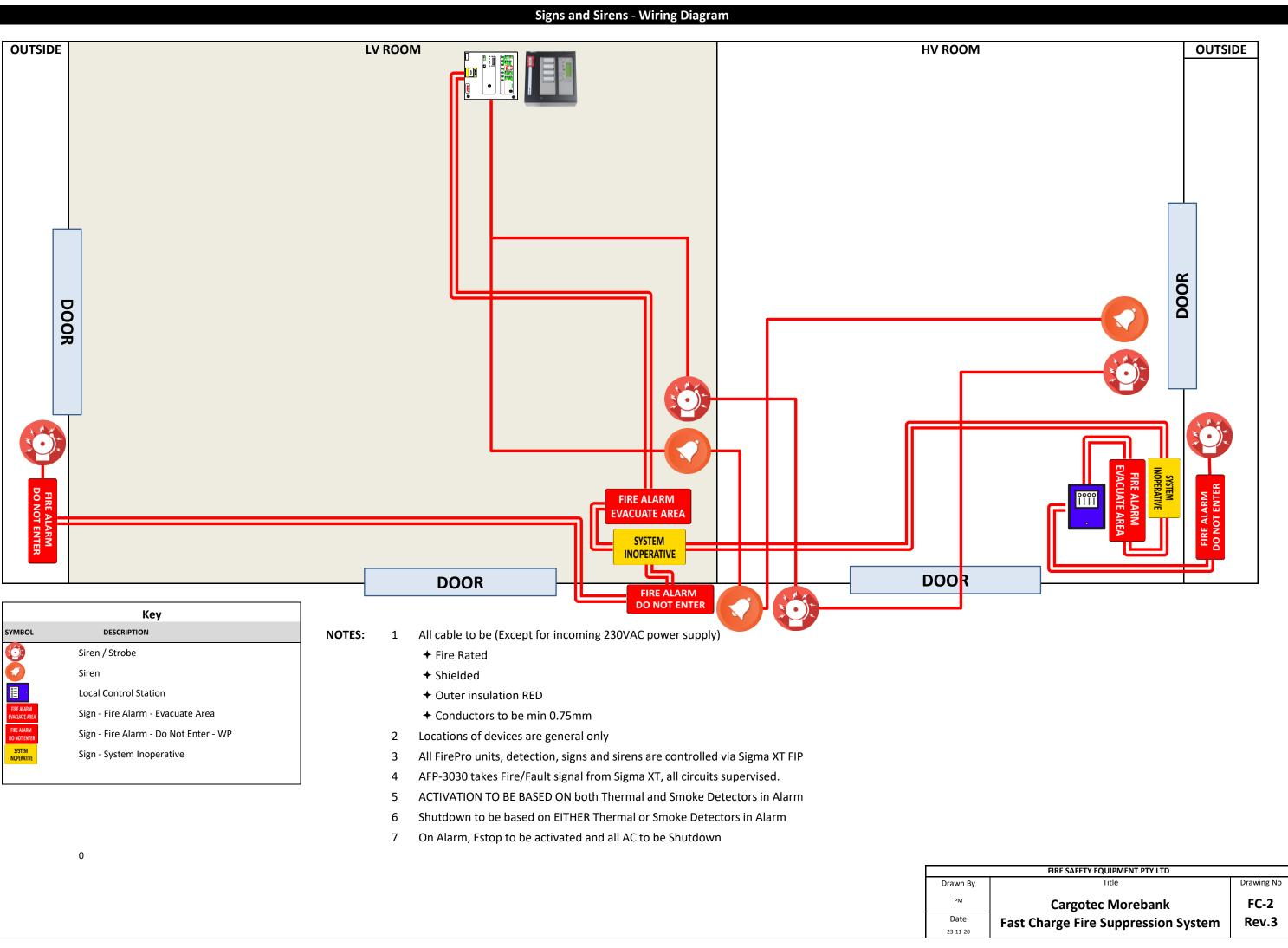
BILL OF MATERIALS								
SYMBOL	QTY	DESCRIPTION						
<b>O</b>	5	Siren / Strobe						
	3	Siren						
	3	Hochiki 60°C RoR Thermal Detector						
	3	Hochiki Photo Electric Smoke Detector						
	2	FirePro Aerosol Generator - 3000G						
	1	FirePro Aerosol Generator - 2000G						
$\square$	1	FirePro Aerosol Generator - 1200G						
	1	Sigma XT - 2 Zone Conventional FIP						
	1	AFP 3030 Fire Indicator Panel						
	1	Local Control Station						
SHUTDOWN ISOLATION	1	Shutdown Isolation Switch						
FIRE ALARM EVACUATE AREA	2	Sign - Fire Alarm - Evacuate Area						
FIRE ALARM DO NOT ENTER	3	Sign - Fire Alarm - Do Not Enter - WP						
SYSTEM INOPERATIVE	2	Sign - System Inoperative						

## NOTES:

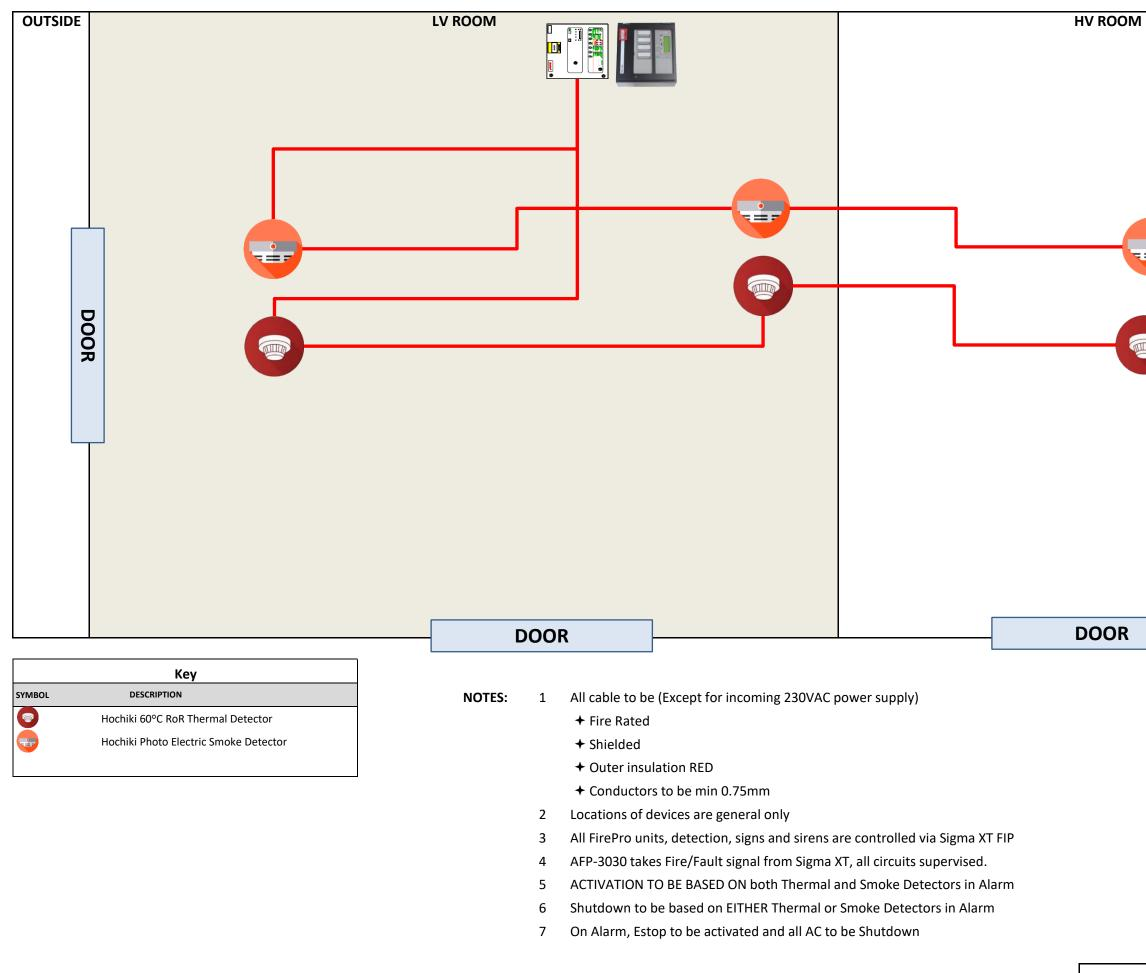
- 1 All cable to be (Except for incoming 230VAC power supply)
  - ✦ Fire Rated
  - + Shielded
  - + Outer insulation RED
  - + Conductors to be min 0.75mm
- 2 Locations of devices are general only
- 3 All FirePro units, detection, signs and sirens are controlled via Sigma XT FIP
- 4 AFP-3030 takes Fire/Fault signal from Sigma XT, all circuits supervised.
- 5 ACTIVATION TO BE BASED ON both Thermal and Smoke Detectors in Alarm
- 6 Shutdown to be based on EITHER Thermal or Smoke Detectors in Alarm
- 7 On Alarm, Estop to be activated and all AC to be Shutdown

Drawn By

FIRE SAFETY EQUIPMENT PTY LTD	
Title	Drawing No
Cargotec Morebank	FC-1
Fast Charge Fire Suppression System	Rev.3



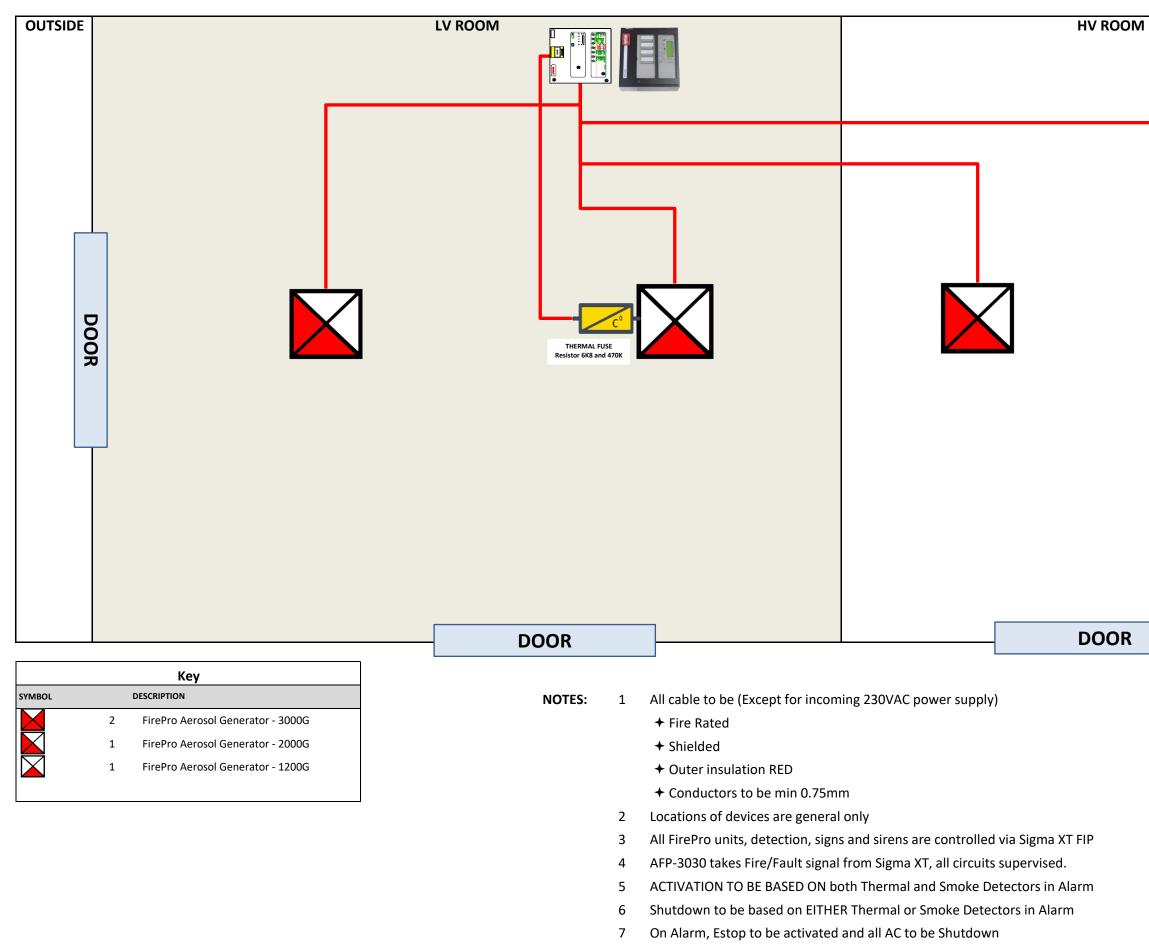
**Detection - Wiring Diagram** 



Drawn By PM Date 23-11-20

	OUTSI	DE
	Q	
	FIRE SAFETY EQUIPMENT PTY LTD	
Fast Ch	Title Cargotec Morebank Harge Fire Suppression System	Drawing No FC-3 Rev.3

FirePro Aerosol Generators - Wiring Diagram



PM Date 23-11-20

Drawn By

					UTSI	DE	
	FIRE SAFE	TY EQUIPMENT PT	YLTD				
Fast Cl		Title tec Moreb re Suppres		Syste	m	FC	ing No C-4 v.3